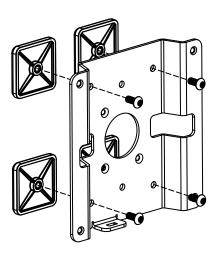


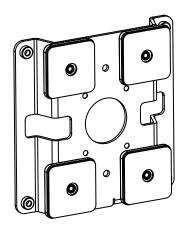
1

FIX ADHESIVE PADS TO BRACKET USING SCREWS PROVIDED



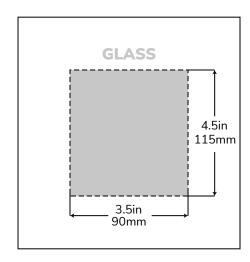
2

ALIGN STICKERS WITH BRACKET



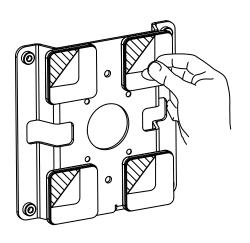
3

CLEAN MOUNTING AREA WITH ALCOHOL WIPES PROVIDED



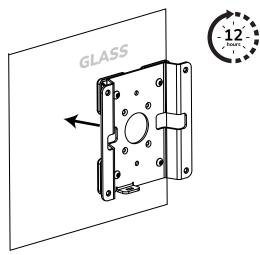
4

REMOVE STICKER COVERS



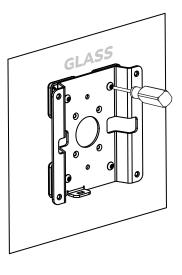
5

ACHIEVES FULL STRENGTH AFTER 12 HOURS



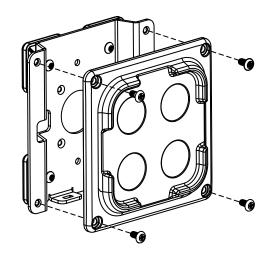
6

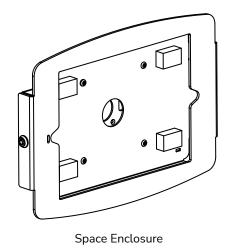
TIGHTEN SCREWS



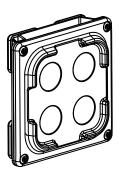


FIX TABLET/IPAD MOUNT (SOLD SEPARATELY) TO BRACKET WITH SCREWS PROVIDED

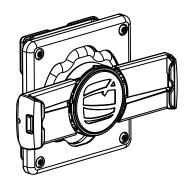




OR



Magnetix



Cling

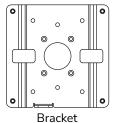
IN THE BOX



Screws



Stickers



OR



Alcohol Wipes